

Coaxial Fixed Attenuator

RFH04XXND100-DC



DC-4 GHz, 6-60 dB, 100 Watts, N, Unidirectional, Conduction Cooled

Rev 3

Electrical

Impedance	50 ohm				
Frequency Range	DC-4 GHz				
VSWR	1.2 max				
Input Avg Power	100W@ 25℃ ambient, derating linearly to 10W at 100℃				
Peak Power	5kW (5 micro-sec pulse width, 0.5% duty cycle)				
Direction	Unidirectional, N male input, N female output (other configurations available)				
Attenuation(dB)	6-10	20	30	40	50,60
Accuracy(dB)	±0.7	±0.7	±0.8	±0.8	±0.9

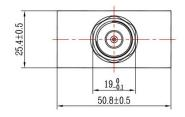
Mechanical

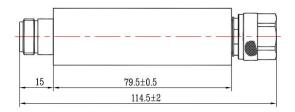
Connector Body	Ternary alloy plated brass	
Heat Sink	Black anodized aluminum	
Center Contact	Gold plated beryllium copper/brass	
Net Weight	About 350g	

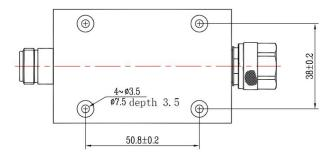
Environmental

Operating Temperature	-55℃ to 100℃	
Storage Temperature	-55℃ to 125℃	
RoHS	Compliant	
Temperature Coefficient	<0.0004 dB/dB/℃	

Dimensions(mm)







Notes

- 1. Always pay attention to the direction of attenuators.
- 2.To maintain best performance, recommended to use fan to keep the case temperature under 85° C.
- 3.Customized dB values, outlines and optimal accuracy/VSWR available.

Model Description

RFH04XXND100-DC

- 1.XX for dB value: 06=6dB,30=30dB
- 2.Code for connector configuration:
- A=female for two ends; B=male for two ends
- C=female for input and male for output;
- D=male for input and female for output.